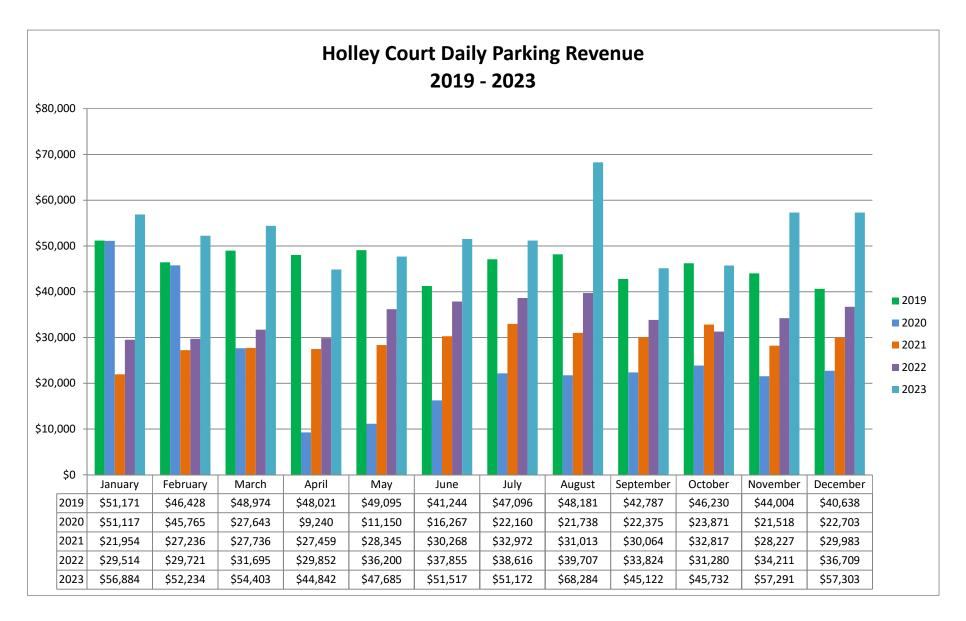
	2019	2020	2021	2022	2023
January	\$51,171	\$51,117	\$21,954	\$29,514	\$56,884
February	\$46,428	\$45,765	\$27,236	\$29,721	\$52,234
March	\$48,974	\$27,643	\$27,736	\$31,695	\$54,403
April	\$48,021	\$9,240	\$27,459	\$29,852	\$44,842
May	\$49,095	\$11,150	\$28,345	\$36,200	\$47,685
June	\$41,244	\$16,267	\$30,268	\$37,855	\$51,517
July	\$47,096	\$22,160	\$32,972	\$38,616	\$51,172
August	\$48,181	\$21,738	\$31,013	\$39,707	\$68,284
September	\$42,787	\$22,375	\$30,064	\$33,824	\$45,122
October	\$46,230	\$23,871	\$32,817	\$31,280	\$45,732
November	\$44,004	\$21,518	\$28,227	\$34,211	\$57,291
December	\$40,638	\$22,703	\$29,983	\$36,709	\$57,303
Total	\$553,869	\$295,547	\$348,074	\$409,184	\$632,469

2019 - 2022 Percentage Change -26%

2019 - 2023 Percentage Change Through 12/31 **14%**

2022 - 2023 Percentage Change Through 12/31 **55%**



Updated by: Sean Keane Last Updated: 1/10/24

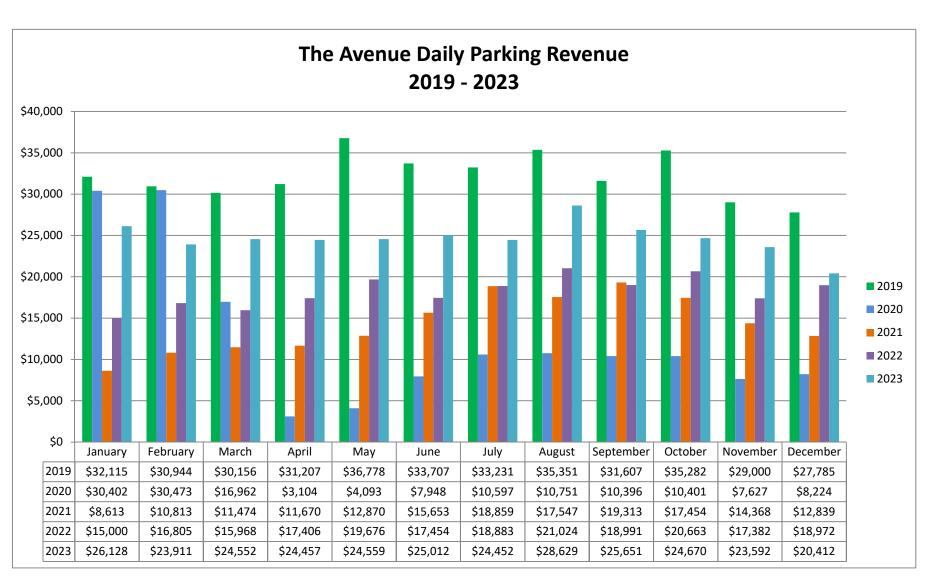
	2019	2020	2021	2022	2023	
January	\$32,115	\$30,402	\$8,613	\$15,000	\$26,128	
February	\$30,944	\$30,473	\$10,813	\$16,805	\$23,911	
March	\$30,156	\$16,962	\$11,474	\$15,968	\$24,552	
April	\$31,207	\$3,104	\$11,670	\$17,406	\$24,457	
May	\$36,778	\$4,093	\$12,870	\$19,676	\$24,559	
June	\$33,707	\$7,948	\$15,653	\$17,454	\$25,012	
July	\$33,231	\$10,597	\$18,859	\$18,883	\$24,452	
August	\$35,351	\$10,751	\$17,547	\$21,024	\$28,629	
September	\$31,607	\$10,396	\$19,313	\$18,991	\$25,651	
October	\$35,282	\$10,401	\$17,454	\$20,663	\$24,670	
November	\$29,000	\$7,627	\$14,368	\$17,382	\$23,592	
December	\$27,785	\$8,224	\$12,839	\$18,972	\$20,412	
Total	\$387,163	\$150,978	\$171,473	\$218,224	\$296,025	

2019 - 2022 Percentage Change -44%

2019 - 2023 Percentage Change Through 12/31

-24%

2022 - 2023 Percentage Change Through 12/31 **36%**



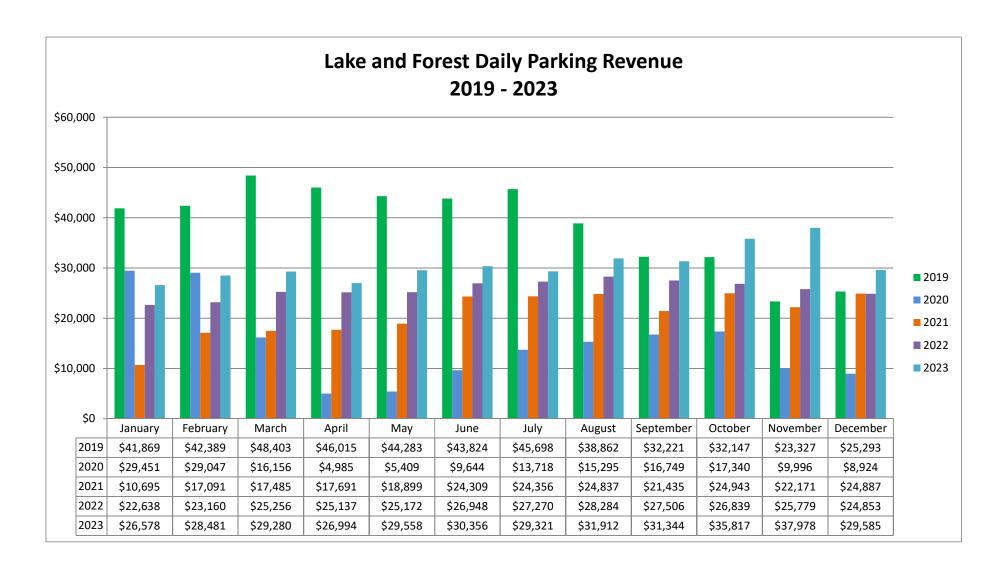
Updated By: Sean Keane Last Updated: 1/10/24

	2019	2020	2021	2022	2023
January	\$41,869	\$29,451	\$10,695	\$22,638	\$26,578
February	\$42,389	\$29,047	\$17,091	\$23,160	\$28,481
March	\$48,403	\$16,156	\$17,485	\$25,256	\$29,280
April	\$46,015	\$4,985	\$17,691	\$25,137	\$26,994
May	\$44,283	\$5,409	\$18,899	\$25,172	\$29,558
June	\$43,824	\$9,644	\$24,309	\$26,948	\$30,356
July	\$45,698	\$13,718	\$24,356	\$27,270	\$29,321
August	\$38,862	\$15,295	\$24,837	\$28,284	\$31,912
September	\$32,221	\$16,749	\$21,435	\$27,506	\$31,344
October	\$32,147	\$17,340	\$24,943	\$26,839	\$35,817
November	\$23,327	\$9,996	\$22,171	\$25,779	\$37,978
December	\$25,293	\$8,924	\$24,887	\$24,853	\$29,585
Total	\$464,331	\$176,714	\$248,799	\$308,842	\$367,204

2019 - 2022 Percentage Change -33%

2019 - 2023 Percentage Change Through 12/31 -21%

2022 - 2023 Percentage Change Through 12/31 19%



Updated By: Sean Keane Last Updated: 1/10/24